# BancAnalysts Association of Boston Conference 2015

## S. Biff Bowman

Executive Vice President & Chief Financial Officer



#### FORWARD-LOOKING STATEMENTS

This presentation may include forward-looking statements concerning Northern Trust's financial results and outlook, capital adequacy, dividend policy and stock repurchase program, anticipated expense levels and technology investments, risk management policies, contingent liabilities, strategic initiatives and investments, industry trends, and expectations regarding governmental and regulatory initiatives and developments. Forward-looking statements are typically identified by words or phrases such as "believe", "expect", "anticipate", "intend", "estimate", "project", "likely", "may increase", "plan", "goal", "target", "strategy", and similar expressions or future or conditional verbs such as "may", "will", "should", "would", and "could". Forward-looking statements are Northern Trust's current estimates or expectations of future events or future results, and involve risks and uncertainties that are difficult to predict. These statements are based on assumptions about many important factors, including the factors discussed in Northern Trust's most recent annual report on Form 10-K and other filings with the U.S. Securities and Exchange Commission, all of which are available on Northern Trust's website.

We caution you not to place undue reliance on any forward-looking statement as actual results may differ materially from those expressed or implied by forward-looking statements. Northern Trust assumes no obligation to update its forward-looking statements.



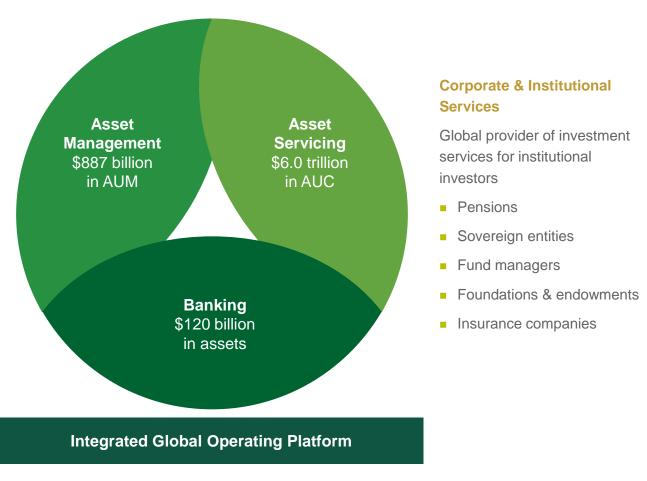
#### CLIENT CENTRIC AND HIGHLY FOCUSED BUSINESS MODEL

Founded in 1889, Northern Trust is a global leader in asset servicing, asset management and banking for personal and institutional clients.

#### Wealth Management

Leading advisor to the affluent market

- Individuals
- Families
- Family offices
- Foundations
- Endowments
- Privately held businesses

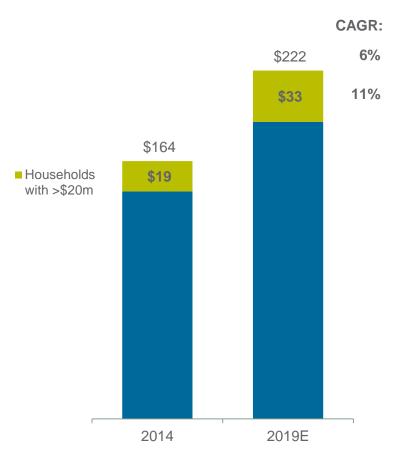




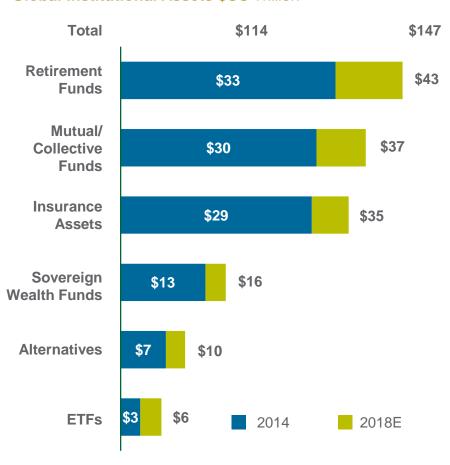
As of September 30, 2015

## INVESTED IN ATTRACTIVE MARKETS

#### Global Personal Financial Wealth \$US Trillion



#### **Global Institutional Assets** \$US Trillion

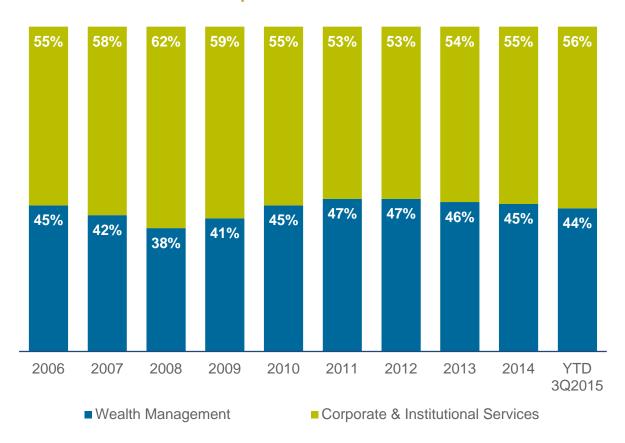




Sources: BCG Global Wealth 2015, Cerulli Associates Global Markets 2015, Investment Company Institute, The City UK, eVestment, PWC, ETFGI, Ernst & Young and internal estimates

## BALANCED BETWEEN PERSONAL & INSTITUTIONAL CLIENTS

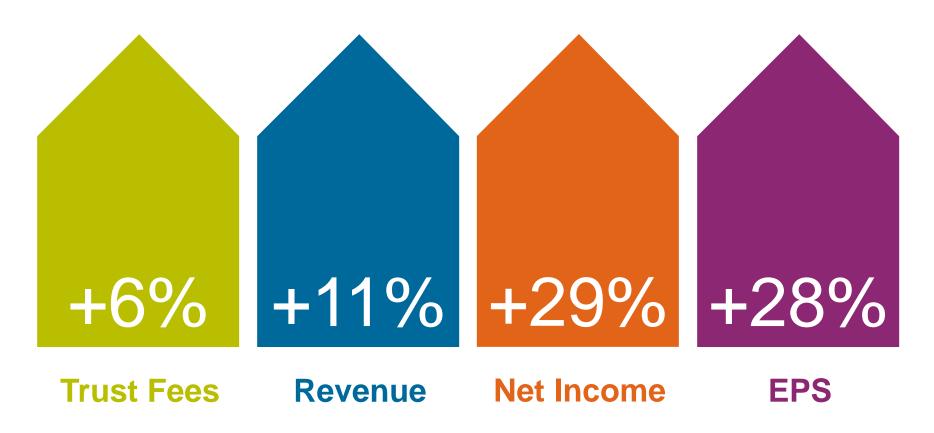
#### **Revenue as a % of Total Corporation**





Note: Revenue contribution excludes "Treasury & Other" segment results.

## PRODUCING STRONG RESULTS



YTD 3Q2015 vs YTD 3Q2014



#### INVESTING FOR THE FUTURE

Corporate & Institutional Services

Focus on asset managers

>\$75T market<sup>1</sup>

Est. **7%** CAGR through 2019<sup>1</sup>

Investing in our Global Fund Services business

Acquisitions ~\$750M

Staffing up >3x in 10 years

Wealth Management

Focus on New York

~\$1T market<sup>2</sup>

Augmenting our presence in New York

Staffing up ~30% since 2013

Strategic **advertising** and **philanthropic** spending

Asset Management

Focus on Engineered Equity

>\$800B market<sup>3</sup>

Est. **24%** CAGR through 2019<sup>3</sup>

Investing in products & capabilities

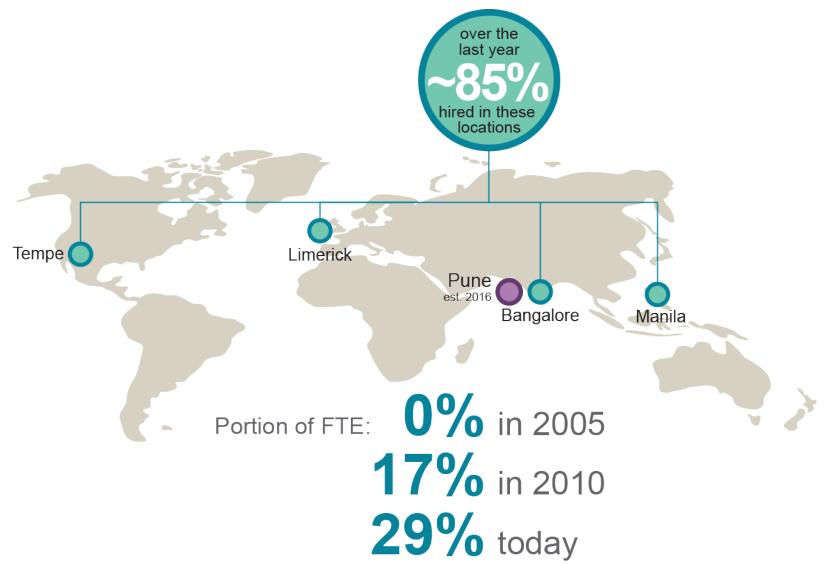
19 FlexShares funds with AUM of \$8B



Global asset management industry AUM and growth projections from Cerulli Associates Global Markets 2015
Greater NY \$5MM+ household AUM from 2013 Nielsen Claritas (Wealth Management Markets)
"Smart Beta" market size and growth projections from Casey Quirk



# ENABLING FASTER, MORE PROFITABLE GROWTH





As of September 30, 2015

## INCREASING SHAREHOLDER RETURNS

#### **Quarterly Dividend Total Payout** Improving ROE into our target range of 10%-15% 36¢ Ratios: 33¢ 11.7% 31¢ 30¢ 100% in 2014 28¢ 10.0% 9.5% 9.3% 8.6% 83% in 2013 \$2.8 bn 65% in 2012 since 58% in 2011 2011 42% in 2010



2013

2014

2015

2012

2011

2014

2012

2013

2011

YTD

3Q2015

#### CONSISTENTLY STRONG AND FOCUSED

Long-term success through a focused strategy.

- Market Leader in Focused Businesses
- A History of Organic Growth
- Distinctive Financial Strength
- Proven Record of Managing for Long-term Growth and Profitability



