

FIRST QUARTER 2019

REINCARNATION

I used to think that if there was reincarnation, I wanted to come back as the president or the pope or as a .400 baseball hitter. But now I would like to come back as the bond market. You can intimidate everybody. -James Carville, Political Advisor

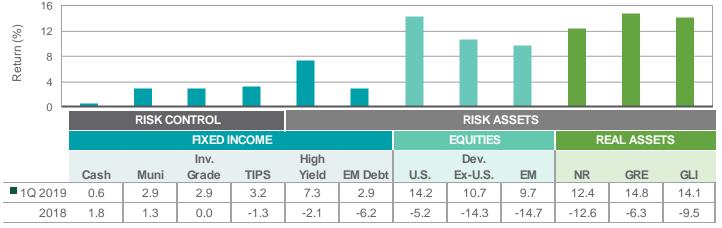
James Carville's famous 1994 quote was in reference to the pressure the bond market applied – through higher interest rates - on the Clinton administration to rein in government spending. Today, the bond market is back to its coercive tactics - but its focus is now on the Federal Reserve (Fed) and other central banks. The bond market's aim is to convince the global stewards of monetary policy that now is not the right time to continue any sort of monetary policy tightening. By bringing the yield curve dangerously close to inverted territory (and with help from the double-digit decline in global equity markets at the end of 2018), the bond market seems to have accomplished its objective. Central banks globally have been reincarnated as doves, now fully supporting easy monetary policy. Specifically, Fed officials have dramatically pivoted to a preference for zero rate hikes in 2019 and a large balance sheet for the foreseeable future. Meanwhile, the European Central Bank has also shelved plans for any rate hikes in 2019 and has introduced a new round of cheap financing for European banks.

The central bank reincarnation has been celebrated by investors. Global equity markets recouped all of their 2018 losses and are up 12.3% for the quarter. Credit spreads – both investment grade and high yield – have also recouped much of their late-year spike (though still remain modestly elevated vs. the multi-year lows seen in the third quarter of 2018). Interest rates across the world and across the yield curve have fallen. The 10-year U.S. Treasury yield has fallen from over 3% to 2.4%. German and Japanese 10-year bond yields are now back into negative territory. The combination of higher equity prices and lower interest rates has boded especially well for interest rate-sensitive asset classes. Global real estate enjoyed a 14.8% first quarter return, while global listed infrastructure was up 14.1%.

First guarter market performance implies investors have faith that the reincarnation of central banks will lead to the rebirth of the global economic expansion, which suffered a noticeable slowdown throughout 2018. Beyond central banks' newfound dovishness, investors are seeking resolution to the U.S.-China trade war and clarity on Brexit. The base case for both is best characterized by cautious optimism for a near-term agreement but lingering concerns over longer-term issues. For the U.S. and China, this means rolling back tariffs installed over the past year but ongoing debate over Chinese market access and company business practices. For the European Union (EU) and United Kingdom (UK), this means extending the Brexit deadline but continued deliberation on the ultimate EU-UK relationship. These issues don't need to be solved all at once - and won't. But incremental good news on these issues throughout 2019 and beyond would go a long way toward improving confidence and keeping the expansion alive. And that - not all the political noise - is what investors ultimately care about. After all, Carville also famously coined the phrase, "[It's] the economy, stupid."

FIRST QUARTER 2019 TOTAL RETURNS

Risk assets staged an impressive reversal, while falling interest rates buoyed fixed income returns.



Source: Northern Trust Global Asset Allocation, Bloomberg. NR = Natural Resources; GRE = Global Real Estate; GLI = Global Listed Infrastructure. Indexes are gross of fees and disclosed on last page. Past performance does not guarantee future results.



KEY DEVELOPMENTS

The Powell Pivot

Topping investors' list of concerns heading into 2019 was the Fed's determination to normalize monetary policy amid slowing global economic growth, fading inflationary pressures and a flattening yield curve. Many saw the Fed's four rate hikes in 2018 as one (or two) too many – and two more rate hikes in 2019 as detrimental to the global economic expansion. As such, investors very much welcomed the early-January Powell pivot to a message of monetary accommodation. At this point, it seems unlikely that the Fed pushes through any rate hikes in 2019. In fact, Fed fund futures are pricing in a lower Fed funds rate by year end (see chart) – with a 70% chance of at least one rate cut and a 28% chance of at least two.

Let's Make a Trade Deal

Second on the list of investor concerns has been the ongoing trade war between the U.S. and China. In early December, when President Trump delayed additional tariffs, investors began to sniff out a deal between the world's two biggest economies and have been anxiously awaiting the details ever since. Driving the Chinese to the negotiating table has been the degradation in economic activity – including negative 2018 export and import growth (see chart). While a deal is in both sides' interest, there are still areas of contention – including the timing of tariff removal, Chinese purchase agreements (think soybeans, natural gas, etc.), deal enforcement, digital trade agreements and intellectual property protection.

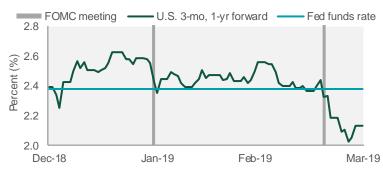
Brexit Shenanigans

Brexit developments have been fast and furious these last few months. Although the House of Commons decisively rejected the Withdrawal Agreement (WA) twice, its failure to rally behind an alternative meant it failed to die. In the hope of bringing the WA back for a third vote (which also failed) Prime Minister Theresa May asked for an extension to the March 29 deadline. In response to that request the EU decided to give the UK a new deadline: it has until April 12 to choose whether it wants to leave with a deal, without a deal or request a much longer delay. Since the former two options remain decidedly unpopular it is likely a long delay will be requested although an accidental "No deal" cannot be ruled out.

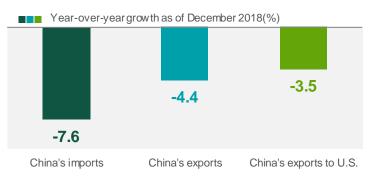
Economic Growth Second Wind?

The above concerns have culminated in decelerating global economic growth. Looking at the data, purchasing manager indices (PMIs) – offering a real-time read on the state of the global economy – have shown steady declines the past year. Importantly, however, the PMIs are still signaling economic expansion – albeit slow. Looking ahead, the focus is on Europe, specifically Germany, given the size of the European economy (20% of global output vs. 25% for the U.S.), its recent pronounced slowdown and its exposure to China (helping to make sense of the Chinese economic black box). Recent signs are encouraging, with various German economic outlook surveys – from ZEW to Ifo – showing a potential inflection.

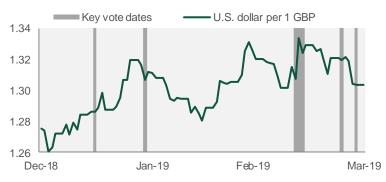
MARKET EXPECTATIONS FOR FED AT YEAR END



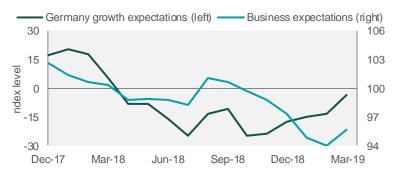
CHINA TRADE STATISTICS



BRITISH POUND VS. U.S. DOLLAR & KEY VOTE DATES



GERMANY FUTURE ECONOMIC EXPECTATIONS



Source: Northern Trust Global Asset Allocation, Bloomberg. ZEW = Zentrum für Europäische Wirtschaftsforschung; Ifo = Ifo Institute for Economic Research (Munich).



MARKET REVIEW

Interest Rates

The U.S. yield curve shifted downwards during the quarter in recognition of a more dovish Fed but also in acknowledgment that the Fed may have more work to do. As noted on the previous page, investors are assigning a 70% probability that the Fed will have to retrace at least one of its rate hike steps during 2019. This has put an odd shape into the yield curve (sometimes referred to as a smile, though its certainly not something to smile about). Effectively, investors are willing to take a lower yield on, for instance, a five-year Treasury because of the now-ingrained assumption that holding shorter-term debt instruments carries with it the risk of reinvesting at lower rates when that bond matures.

Credit Markets

Credit spreads have staged a significant rebound so far this year. This corroborates a view that the spike higher in spreads at the end of last year was collateral damage from the broader risk-off investor sentiment – and not an indictment of credit market fundamentals, which remained fairly solid. Specifically, with respect to high yield, default rates are low and interest coverage ratios are high. Further, from a technical perspective, investors will likely have less issuance to swallow this year, especially with less refinancing needs (only ~10% of high-yield issuance is due to be rolled over). This, combined with increased demand for yield, could bode well for highyield returns in 2019, especially if recession can be avoided.

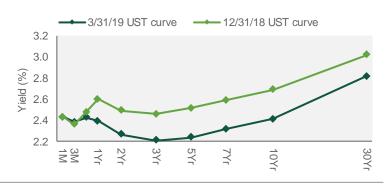
Equities

Global equities had a solid start to 2019 – making up all of 2018's losses – though have encountered a bit of lost momentum more recently. With central banks now back in dove mode, the stock market's fate will depend primarily on fundamentals. Specifically, equity markets will need to see global economic growth shed its recent softening and reaccelerate. From a regional perspective, the U.S. has been at the top of the pack, benefitting from a still-solid domestic economy, while European and Japanese equities have suffered from lingering global recession worries. Emerging market returns have trailed. The Powell pivot provided necessary support, but investors still want more Chinese economic stability.

Real Assets

Global listed infrastructure (GLI) and real estate (GRE) provided nice diversification to the global portfolio in early 2019. Both rode the equity rally higher through the first part of the quarter. They then managed to preserve those gains into quarter-end when broader equities slumped – supported by lower interest rates. When rates fall, financing becomes cheaper and the search for yield increases, and both dynamics disproportionately help GLI and GRE. Meanwhile, natural resources mostly tracked global equity markets for the quarter. Concerns over softening global economic demand were offset by the dovish shift in monetary policy, which – all else equal – increases the value of hard assets such as commodities.

Source: Northern Trust Global Asset Allocation, Bloomberg. UST = U.S. Treasury. Indexes are gross of fees.





REGIONAL EQUITY INDICES



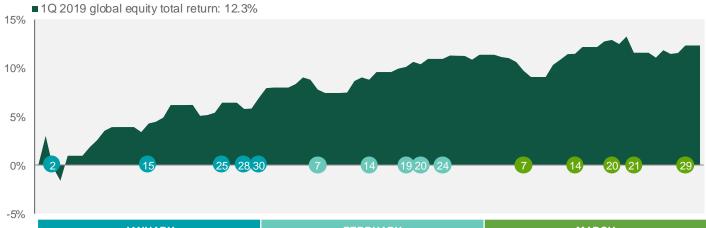
REAL ASSET INDICES





QUARTERLY REVIEW

MARKET EVENTS



JANUARY	FEBRUARY	MARCH
2 Apple (AAPL) lowers revenue guidance for the first time in almost 20 years, citing weakness in China's economy as primary cause.	7 President Trump says he will not meet Chinese President Xi Jinping before the March trade deal deadline.	7 To support lower growth and inflation forecasts, the ECB makes cheap bank loans available and delays guidance on first rate hike.
¹⁵ Parliament rejects Prime Minister Theresa May's proposed Brexit deal by a vote of 432 to 202 – the heaviest defeat in the democratic era.	December retail sales surprises to the downside in the largest decline since 2009.	¹⁴ Chief trade representative Robert Lighthizer states that major hurdles lie ahead after U.SChina trade meeting is pushed back into April.
President Donald Trump signs a decree to reopen the federal government after its longest shutdown ever – totaling 35 days.	Walmart (WMT) reveals best holiday sales growth in 15 years relieving investor concerns about the low December retail sales print.	²⁰ The Federal Reserve leaves rates unchanged in the 2.25% - 2.5% channel and points toward zero rate hikes in 2019.
²⁸ Caterpillar (CAT) cites slower Chinese growth and rising costs as it cuts forward guidance.	²⁰ Minutes from the January Fed meeting reiterate the "patient" policy stance and discuss the end of balance sheet reduction.	²¹ The EU offers Theresa May a two- month extension to the Brexit deadline, conditional upon UK approval of a withdrawal vote.
30 The Fed lists low inflation and global economic risks in its decision to put interest rates on hold and end the balance sheet runoff early.	President Trump delays March 1 deadline preventing the escalation of tariffs from 10% to 25% on \$200 billion worth of Chinese goods.	²⁹ Theresa May's third attempt to pass a withdrawal agreement fails, creating the risk of an April 12 "no deal" Brexit.

Indexes used: Bloomberg Barclays (BBC) 1-3 Month UST (Cash); BBC Municipal (Muni); BBC Aggregate (Inv. Grade); BBC TIPS (TIPS); BBC High Yield 2% Capped (High Yield); JP Morgan GBI-EM Global Diversified (Em. Markets Fixed Income); MSCI U.S. Equities IMI (U.S. Equities); MSCI World ex-U.S. IMI (Dev. ex-U.S. Equities); MSCI Emerging Market Equities IMI (Em. Markets Equities); S&P Global Natural Resources (Natural Resources); MSCI ACWI IMI Core Real Estate (Global Real Estate); S&P Global Infrastructure (Global Listed Infrastructure).

IMPORTANT INFORMATION. The information is not intended for distribution or use by any person in any jurisdiction where such distribution would be contrary to local law or regulation. Northern Trust and its affiliates may have positions in and may effect transactions in the markets, contracts and related investments different than described in this information. This information is obtained from sources believed to be reliable, and its accuracy and completeness are not guaranteed. Information does not constitute a recommendation of any investment strategy, is not intended as investment advice and does not take into account all the circumstances of each investor. Opinions and forecasts discussed are those of the author, do not necessarily reflect the views of Northern Trust and are subject to change without notice.

This report is provided for informational purposes only and is not intended to be, and should not be construed as, an offer, solicitation or recommendation with respect to any transaction and should not be treated as legal advice, investment advice or tax advice. Recipients should not rely upon this information as a substitute for obtaining specific legal or tax advice from their own professional legal or tax advisors.

Past performance is no guarantee of future results. Performance returns and the principal value of an investment will fluctuate. Performance returns contained herein are subject to revision by Northern Trust. Comparative indices shown are provided as an indication of the performance of a particular segment of the capital markets and/or alternative strategies in general. Index performance returns do not reflect any management fees, transaction costs or expenses. It is not possible to invest directly in any index.

Northern Trust Asset Management is composed of Northern Trust Investments, Inc. Northern Trust Global Investments Limited, Northern Trust Global Investments Japan, K.K, NT Global Advisors Inc., 50 South Capital Advisors, LLC and investment personnel of The Northern Trust Company of Hong Kong Limited and The Northern Trust Company. © 2019 Northern Trust Corporation. Head Office: 50 South La Salle Street, Chicago, Illinois 60603 U.S.A.